





HYGRID

FLEXIBLE HYBRID SEPARATION SYSTEM FOR H2 RECOVERY FROM NG GRIDS FCH-2 GRANT AGREEMENT NUMBER: 700355

Start date of project: 01/05/2016

Duration: 3 years

WP3 – Membrane development

D.3.2 Report on development of the membranes for lab-scale

Topic:Development of technology to separate hydrogen from low-concentration hydrogen streamsFunding scheme:Research and Innovation ActionCall identifier:H2020-JTI-FCH-2015-1

Due date of deliverable:	Actual submission date:	Reference period:
30-04-17	26-05-17	01-05-2016 – 31-10-17
Document class	Prepared by (**):	
HYGRID-WP3-D32-TE	TECNALIA	

Version	DATE	Changes	CHECKED	APPROVED
v0.1	26-05-2017	First Release	TECNALIA	Ekain Fernandez

	Project funded by the FCH-2 JU within the H2020 Programme (2014-2020)				
	Dissemination Level				
PU	Public	X			
PP	Restricted to other programme participants (including the Commission Services)				
RE	Restricted to a group specified by the consortium (including the Commission Services)				
СО	Confidential, only for members of the consortium (including the Commission Services)				
CON	Confidential, only for members of the Consortium				

(*) for generating such code please refer to the Quality Management Plan, also to be included in the header of the following pages

(**) indicate the acronym of the partner that prepared the document



Content

1. EXECUTIVE SUMMARY	3
1.1. Description of the deliverable content and purpose	3
1.2. Brief description of the state of the art and the innovation brought	3
1.3. Deviation from objectives	4
1.4. If relevant: corrective actions	4
1.5. If relevant: Intellectual property rights	4
3. Development of thin Pd-based supported membranes	6
4. Development of ultra-thin Pd-based supported membranes	7
5. Development of thin CMSM supported membranes	9
6. Conclusions and future work	12



1. EXECUTIVE SUMMARY

1.1. Description of the deliverable content and purpose

This deliverable reports the development of different types of membranes for hydrogen separation from H_2 -CH₄ mixtures carried out during the first 12 months of the project. In this period, thin and ultra-thin Pd-based supported membranes and thin carbon-based supported membranes have been developed. In addition, different porous tubes have been assessed as membrane supports.

The prepared supported membranes have been delivered to SAES and TUE for WP6 (Lab-scale testing) and some preliminary characterization results are presented in this deliverable.

1.2. Brief description of the state of the art and the innovation brought

Palladium-based membranes have received a growing interest for the separation and purification of hydrogen from various resources. Palladium membranes have comparatively very high hydrogen flux and exclusive perm-selectivity for hydrogen due to the unique permeation mechanism. Since the permeation flux is inversely proportional to the membrane thickness, development of composite membranes with a thickness of less than 5 μ m have been intensively studied in order to attain high hydrogen flux and to minimize the material cost. Within DEMCAMER and ReforCELL projects, 3-4 microns thick Pd-Ag membranes supported on porous alumina tubes were prepared by TECNALIA; the membranes show good stability up to 500 °C¹, as well as high hydrogen permeance and high H₂/N₂ permselectivity (>10,000). Within ReforCELL project, TECNALIA prepared 5 microns thick Pd-Ag membranes coated metallic supports (15 cm long membranes) showing extremely high ideal H₂/N₂ selectivity (>150,000) and moderate H₂ permeance (9.0 x 10⁻⁷ mol m⁻² s⁻¹ Pa⁻¹) at 400 °C and 3 bar of pressure difference for 1,200 h⁻². In FLUIDCELL project, TECNALIA developed ultra-thin Pd-Ag membranes having a hydrogen permeance of 9.0-9.4 x 10⁻⁶ mol m⁻² s⁻¹ Pa⁻¹ (one of the highest supported Pd membrane reported) and H₂/N₂ selectivity of 1,900 for a 1.3 µm thick membrane at 400°C and after 1000 hours of operation³.

On the other hand, carbon molecular sieves membranes (CMSMs) have been considered as the next generation of gas separation membrane technology to work between 100 and 250 °C were polymeric membranes are not stable and Pd membranes have low permeation and stability and higher cost. CMSM are produced by the carbonization of a polymeric precursor under an inert atmosphere or vacuum. TECNALIA prepared 3 microns thick composite alumina-carbon membranes showing a H_2/N_2 ideal perm-selectivity of 725 and H_2 permeance of 1.45 x 10⁻⁷ mol m⁻² s⁻¹ Pa⁻¹ at room temperature, values comparable with the best performing Pd membranes⁴.

Three types of membranes with superior performance compared to state of the art polymeric membranes have been developed by TECNALIA in previous projects and are being optimised in HyGrid:

a) Thin Pd-Ag membranes of 3-5 μm over different supports (metallic or ceramic). These membranes will provide very high H₂/N₂ selectivity and high H₂ permeation.

b) Ultra-thin Pd-Ag membranes (\approx 1 µm). These membranes will provide high H₂/N₂ selectivity and very high H₂ permeation.

c) Carbon molecular sieve membranes (CMSM). Based on cheap polymers (phenolic resins) used on the selective layer, these membranes will provide moderate selectivity and permeation at low costs.

¹ E. Fernandez et al., Int. Journal of Hydrogen Energy 40 (2015) 3506-3519.

 $^{^{2}}$ E. Fernandez et al., Chem. Eng. Journal 305 (2016) 182-190.

³ J. Melendez et al., Journal of Membr. Sci. 528 (2017) 12-23.

⁴ M. Llosa et al., Int. Journal of Hydrogen Energy 40 (2015) 5653-5663.



1.3. Deviation from objectives

There are no deviations.

1.4. If relevant: corrective actions

N/A

1.5. If relevant: Intellectual property rights

Patent application on sealing submitted by SAES.



 Proj. Ref.:
 HYGRID-700355

 Doc. Ref.:
 HYGRID-WP3-D32

 TECNALIA-26052017-v01.docx
 Date:

 26/05/2017
 26/05/2017

 Page Nº:
 5 of 12

2. Preparation and characterization of porous supports for membrane preparation

During these first months, the permeation properties of porous symmetric and asymmetric alumina, supports have been measured and compared. Four configurations of symmetric supports were studied (see Figure 1): a) o-o where both ends are open, b) c-o similar to o-o but one end was closed with a planar porous disc, c) f-o one end was open and the other one closed having a finger type configuration and d) f-d one end finger type closed and the other end was attached to a dense alumina tube.

Table 1 shows the H₂ and N₂ single gas permeation properties of the supports tested at room temperature and 400 °C. The asymmetric supports present higher permeation properties than the symmetric tubes. For example, if 10/9 (outer and inner diameter) mm f-d of symmetric alumina is compared with the one asymmetric alumina, it has 3 times lower H₂ permeance. Both type of supports could be used for thin Pd-based membranes (3-5 μ m thick), but for the ultra-thin membranes (<3 μ m thick) the asymmetric supports would be the suitable option so far since the symmetric ones would apply higher gas resistance to the permeation through the supported membrane.






Figure 1. Different support configurations of symmetric supports.

sample code Configuration			eance (x 10 ⁻⁶ m oom temperati	nol m ⁻² s ⁻¹ Pa ⁻¹) Gas permeance (x ure (RT) s ⁻¹ Pa ⁻¹) at <i>a</i>		eance (x 10 [⁻] Pa ^{⁻1}) at 400°	0 ⁻⁶ mol m ⁻² permo 0°C betwe		of gas leance een RT 400 °C	
		H ₂	N ₂	H ₂ :N ₂	H ₂	N ₂	H ₂ :N ₂	H_2	N_2	
10/7 о-о	open-open (symmetric)	9.3	3.1 ± 0.2	3.0	5.1	1.6	3.2	1.8	1.9	
10/7 с-о	closed-open (symmetric)	7.2 ± 0.14	2.4	3.0	n.a.	n.a.	n.a.	n.a.	n.a.	
10/8 f-o	finger type – open (symmetric)	12.9	4.20± 0.2	3.1	6.5	2.1	3.1	2.0	2.0	
10/9 f-d	finger type – thicker/dense (symmetric)	23.1	7.2 ± 0.2	3.2	14.2	4.3	3.3	1.6	1.7	
10/4 о-о	open-open (asymmetric)	77 ± 4	27.7 ± 1.4	2.8	33.8 ± 0.1	14.1 ± 1.0	2.4	2.3	2.0	
10/7 о-о	open-open (asymmetric)	67.1	20.1 ± 0.6	3.3	40 ± 2	14.4 ± 0.1	2.8	1.7	1.4	

Table 1. Gas permeation properties of supports at room temperature and 400 °C.



 Proj. Ref.:
 HYGRID-700355

 Doc. Ref.:
 HYGRID-WP3-D32

 TECNALIA-26052017-v01.docx
 Date:

 26/05/2017
 26/05/2017

 Page Nº:
 6 of 12

3. Development of thin Pd-based supported membranes

TECNALIA prepared and delivered thin Pd-based membranes deposited onto different porous supports: symmetric ceramic porous supports and metallic porous supports (Figure 2). The N₂ permeation values of these membranes have been measured. The results in Table 2 show low N₂ leakage values for the membranes ($\leq 3 \times 10^{-10}$ mol m⁻² s⁻¹ Pa⁻¹), being suitable for obtaining high purity hydrogen streams. Afterwards, the membranes have been delivered to SAES for further testing.




Figure 2. Thin Pd-based membranes deposited onto different supports: a) Open-end (o-o) and b) fingerlike (f-o). c and d) porous metallic support (M31 and E681, respectively).

Table 2. N ₂ permeation (at room temperature) of thin Pd-Ag membranes deposited on different supports	
and delivered to SAES and TU/e for further testing.	

Membrane code	OD/ID (mm)	Length (cm)	N ₂ permeance (mol m ⁻² s ⁻¹ Pa ⁻¹) at room temperature
SAES-A1	10/7 Symmetric	8.1	1.95 x 10 ⁻¹⁰
SAES-B1	10/8 Symmetric	7.6	1.28 x 10 ⁻¹⁰
SAES-A2	10/7 Symmetric	7.8	3.54 x 10 ⁻¹⁰
SAES-B2	10/8 Symmetric	8.0	1.68 x 10 ⁻¹⁰
SAES-C	10/8 finger-like symmetric	9.4	3.07 x 10 ⁻¹⁰
M31	Metallic support	13.7	<8.53 x 10 ⁻¹¹
E681	Metallic support	6.5	1.10 x 10 ⁻¹¹

4. Development of ultra-thin Pd-based supported membranes

Ultra-thin Pd-based membranes have been prepared at TECNALIA using different plating times and they have been delivered to TU/e for lab-scale tests. The N_2 permeance at room temperature of each membrane is presented in

Table 3. N_2 permeation (at room temperature) of the ultra-thin Pd-Ag membranes deposited on asymmetric 10/7 mm supports and delivered to TU/e for further testing.

Membrane code	Plating time (min)**	Length (cm)	N ₂ permeance @ 25°C (mol m ⁻² s ⁻¹ Pa ⁻¹)
E633*	t4	4.9	6.50 x 10 ⁻¹⁰
E634*	t2	3.0	3.59 x 10 ⁻⁹
E635	t3	14.4	9.70 x 10 ⁻¹⁰
E636	t5	10.0	5.92 x 10 ⁻⁹
E689	t2	24.2	1.70 x 10 ⁻⁹
E690	t1	22.4	4.60 x 10 ⁻⁹

, and two of the delivered membranes can be observed in Figure 3. The E635 membrane is ~1.5 μ m thick according to the SEM cross-section image presented in Figure 4.

Table 3. N_2 permeation (at room temperature) of the ultra-thin Pd-Ag membranes deposited on asymmetric 10/7 mm supports and delivered to TU/e for further testing.

Membrane code	Plating time (min)**	Length (cm)	N ₂ permeance @ 25°C (mol m ⁻² s ⁻¹ Pa ⁻¹)
E633*	t4	4.9	6.50 x 10 ⁻¹⁰
E634*	t2	3.0	3.59 x 10 ⁻⁹
E635	t3	14.4	9.70 x 10 ⁻¹⁰
E636	t5	10.0	5.92 x 10 ⁻⁹
E689	t2	24.2	1.70 x 10 ⁻⁹
E690	t1	22.4	4.60 x 10 ⁻⁹

* Membrane sealed before delivery.

** t5>t4>t3>t2>t1





Figure 3. Ceramic supported ultra-thin Pd-based membrane after sealing.




Figure 4. SEM cross-section image of a ceramic supported ultra-thin Pd-Ag membrane (code: E635).



5. Development of thin CMSM supported membranes

Composite-carbon molecular sieve membranes have been prepared onto porous alumina supports. Five membranes have been prepared by TECNALIA and delivered to TU/e for testing. The length of each membrane is around 15 cm, the supports were 10/7 mm asymmetric α -alumina with 200 nm pore size. Membranes with codes 302-N and 304-N have been carbonized at 500 °C, and membranes with codes 305-N, 306-N and 308-N have been carbonized at 450 °C. In Figure 5 some of the supported composite-carbon membranes can be observed.

Table 4. Characteristics of the thin composite-carbon membranes deposited on asymmetric 10/7 mm supports and delivered to TU/e for further testing.

Membrane code	Carbonization temperature (°C)	Length (cm)	N₂ permeance @ 25°C (mol m ⁻² s ⁻¹ Pa ⁻¹)
302-N	500	15.0	0.38 x 10 ⁻⁹
304-N	500	15.0	0.41 x 10 ⁻⁹
305-N	450	15.0	< 0.17 x 10 ⁻⁹
306-N	450	15.0	0.19 x 10 ⁻⁹
308-N	450	15.0	0.17 x 10 ⁻⁹



Figure 5. Thin composite-carbon membrane supported on porous alumina support.

Single gas and mixed gas permeation tests of one of the delivered carbon membranes have been conducted at TU/e. Figure 6 shows the H₂ (a) and CH₄ (b) flows as a function of temperature (up to 80 °C) and pressure (up to 4 bar) for 302-N membrane. It is observed that when increasing the pressure the H₂ flow increases (due to a higher partial pressure), and also when increasing the temperature the H₂ flow increases. However, the improvement in the permeation is not proportional with the temperature; for CH₄, the relative increase is higher (significantly increased at 80 °C). The H₂ and CH₄ permeance values range between 1.09-1.49 x 10⁻⁷ mol m⁻² s⁻¹ Pa⁻¹ and 2.46-41.0 x 10⁻¹⁰ mol m⁻² s⁻¹ Pa⁻¹, respectively. As shown in Figure 7a, the H₂/CH₄ ideal perm-selectivity decreases when increasing the temperature (from 443 to 36, when increasing from 30 to 80 °C).

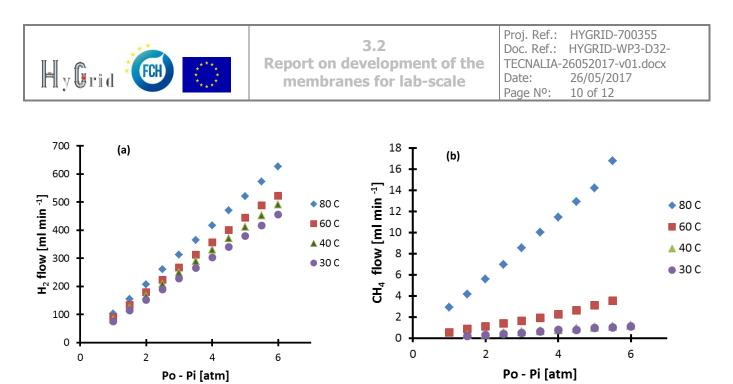


Figure 6. H_2 (a) and CH_4 (b) flows of a supported carbon membrane (code: 302-N) as a function of operating temperature and pressure.

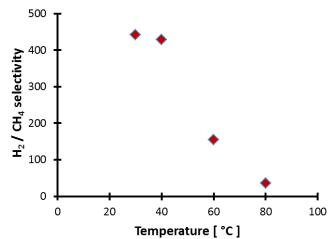


Figure 7. H_2/CH_4 ideal perm-selectivity of a supported carbon membrane (code: 302-N) as a function of temperature.

The H₂ purity of the permeate stream has been measured by Gas Chromatography as a function of the H₂ content (ranging between 5 and 20) in the H₂-CH₄ feed mixture and at 40 and 80 °C at 7.5 bara total pressure and applying vacuum in the permeate. The results are presented in Figure 8a and Table 5. H₂ purities ranging from 93.3 to 96.7 have been obtained at 40 °C at a H₂ content between 5 and 20%; and H₂ purities ranging from 65.2 and 84.8 % at 80 °C at the same H₂ content range. At 40 °C, The H₂ purities calculated using the single gas tests results match rather well with the experimentally measured H₂ purities. Then, an additional test has been performed with the same carbon membrane at 10% H₂ content of H₂-CH₄ feed mixture and varying the temperature between 30 and 80 °C (see Figure 8b and Table 6). At 30 °C a H₂ purity of 99.4% has been obtained.

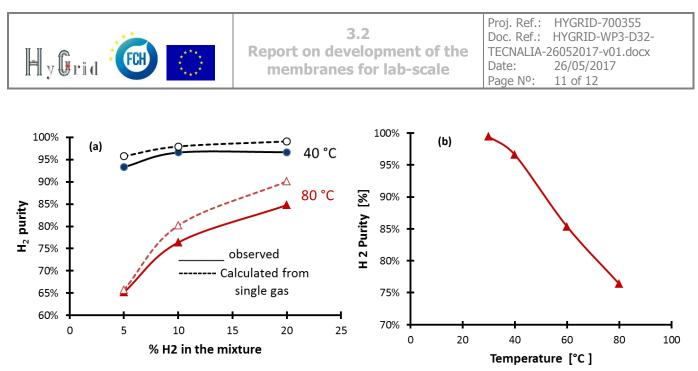


Figure 8. H_2 purity in the permeate of a supported carbon membrane (code: 302-N): (a) as a function of H_2 content in feed stream and at 40 and 80 °C, (b) as a function of temperature and at 10% H_2 content in the feed mixture.

Table 5. H ₂ purity of permeate (measured and calculated) of a supported carbon membrane (code: 302-
N) as a function of the H_2 content in the feed mixture and at 40 and 80 °C.

Testing	H ₂ in feed	H ₂ purity in the	permeate (%)
temperature (°C)	mixture (%)	Measured	Calculated
	5	93.3	95.7
40	10	96.6	98.0
	20	96.7	99.0
80	5	65.2	65.7
	10	76.4	80.2
	20	84.8	90.1

Table 6. H_2 purity of permeate of a supported carbon membrane (code: 302-N) as a function of the temperature and at 10% H_2 content in the feed mixture.

Testing temperature (°C)	H ₂ purity in the permeate (%)
80	76.4
60	85.4
40	96.6
30	99.4



6. Conclusions and future work

Three types of membranes have been prepared and preliminary characterized by TECNALIA for hydrogen separation from H₂-CH₄ mixtures: thin and ultra-thin Pd-based supported membranes and thin carbon-based supported membranes. The prepared supported membranes have been delivered to SAES and TUE for WP6 (Lab-scale testing). In addition, different porous tubes have been assessed as membrane supports. Both symmetric and asymmetric ceramic supports could be used for thin Pd-based membranes (3-5 µm thick), but for the ultra-thin membranes (<3 µm thick) the asymmetric supports would be the suitable option so far since the symmetric ones would apply higher gas resistance to the permeation through the supported membrane. Thin Pd-Ag supported membranes present low N₂ leakage ($\leq 3 \times 10^{10}$ mol m⁻² s⁻¹ Pa⁻¹), being suitable for obtaining high purity hydrogen streams. On the other hand, one of the thin composite-carbon supported membrane delivered to TU/e has been characterized by single gas and mixed gas permeation tests. Regarding single gas tests, H₂ and CH₄ permeance values range between 1.09-1.49 x 10^{-7} mol m⁻² s⁻¹ Pa⁻¹ H₂ and 2.46-41.0 x 10^{-10} mol m⁻² s⁻¹ Pa^{-1} CH₄ have been obtained at 30-80 °C. In the case of mixed gas tests feeding a H₂-CH₄ feed mixture containing a H₂ content ranging between 5 and 20, H₂ purities in the permeate of 93.3-96.7 % and 65.2-84.8 % have been obtained at 40 and 80 °C, respectively. At 30 °C and 10% of H₂ content, a H₂ purity of 99.4% has been obtained.

Depending on the results obtained at WP6 (lab-scale testing), additional supported membranes will be prepared (optimized if needed) and delivered to the WP6 partners in order to meet the targets of the project.